1 2 \bigcirc HFW_S-2STAE1LF HFW_S-2STAE1LF HFW_S-2ST_LF HFW_S-2ST_LF HFW_S-2STE1LF HFW_S-2STE1LF HFW_S-2STBE1LF HFW_S-2STBE1LF HFW_S-2STBE1LF 4FW_S-2STAE1LF HFW_S-2STB_LF HFW_S-2STB_LF HFW_S-6ST_LF HFW_S-6STE1LF HFW_S-2STA_LF HFW_S-2STA_LF HFW_S-6STE1LF HFW_S-6STE1LF HFW_S-2STA_ HFW_S-2ST_ HFW_S-6ST_ CAT.No. CONNECTOR USED FOR FPC/FFC WITH 1mm CONTACT SPACING COPING WITH AUTOMATION MOUNTING &SMIT CONNECTOR USED FOR CIC WITH 1mm CONTACT SPACING COPING WITH AUTOMATIC MOUNTING &SMT CAT.NO.TABLE FOR 1mm SPACING SMT CONNECTOR CONNECTOR USED FOR CIC WITH 1mm CONTACT SPACING COPING WITH AUTOMATIC MOUNTING &SMIT CAT.NO.TABLE FOR 1mm SPACING SMI CONNECTOR 1mm SPACING SURFACE MOUNT CIC CONNECTOR CAT. NO. TABLE FOR PLASTIC TAPE PACKAGED 1mm SPACING SMI CONN. PLASTIC TAPE PACKAGED 1mm SPACING SMI CONNECTOR CONNECTOR USED FOR CIC WITH 1mm CONTACT SPACING COPING WITH AUTOMATIC MOUNTING &SMT Α 1mm SPACING SURFACE MOUNT FPC/FFC CONNECTOR CAT. NO. TABLE FOR PLASTIC TAPE PACKAGED 1mm SPACING SMT CONN. 1mm SPACING SURFACE MOUNT FPC/FFC CONNECTOR
CAT. NO. TABLE FOR PLASTIC TAPE PACKAGED 1mm SPACING SMT CONN.
PLASTIC TAPE PACKAGED 1mm SPACING SMT CONNECTOR
RECOMMENDED CABLE 1mm SPACING SURFACE MOUNT FPC/FFC CONNECTOR CAT. NO. TABLE FOR PLASTIC TAPE PACKAGED 1mm SPACING SMT CONN. PLASTIC TAPE PACKAGED 1mm SPACING SMT CONNECTOR RECOMMENDED CABLE RECOMMENDED CABLE PLASTIC TAPE PACKAGED 1mm SPACING SMT CONNECTOR RECOMMENDED CABLE CAT.NO.TABLE FOR 1mm SPACING SMT CONNECTOR CAT.NO.TABLE FOR 1mm SPACING SMT CONNECTOR RECOMMENDED CABLE В В FClconnect.com He Configuration of Ducuments SC-HFWS04 JSA96468 JSA96469 JSA96470 SC-HFWS06 SC-HFWS06 SC-HFWS03 JSA96467 JSA93588 JSA93587 JSA97372 JSA97373 JSA97362 JSA97363 ISA96466 ISA97369 JSA97371 ISA96464 ISA96465 JSA97370 SA97359 JSA97360 JSA96471 ISA93944 ISA97361 ġ Speciffication Connector dwg. Connector dwg. Connector dwg. Connector dwg. Speciffication Speciffication Specification Cable dwg. dwg. Cable dwg. Cable dwg. Cable HFW_S-2STAE11F HFW_S-2STBE1LF HFW_S-2STE1LF HFW_S-6STE1LF С <u>C</u> ₹ N Copyright FCI. surface ₅₈ CODE JP mat'l. code tolerance ISO 406 ISO 1101 product family projection 580F ISO 1302 tolerances unless otherwise date ltr ecn no dr title Α J05-0334 H.T 6/3/'05 mm HFW_S Documents Configuration angles В J06-0435 н.т 10/26/'06 linear (1mm Contact Spacing connector) $\overline{\chi}$ J07-0481 H.T C 2007-9-26

D

index form: A4

sheet

J07-0502

revision

sheet

H.T 2007-10-10

D

<u>dr</u> engr

chr

appd 🅂

PDM: Rev:D

1

STATUS: Released

Product

JSA96472

Customer

dwg no

type

Printed: Jan 24, 2010

sheet 1 of 1 size

Drawing

Α4

Rev D

2

В

С

D

CAT. NO. & DIMENSIONS

(NOTE 3	NO. OF CONTACTS	CAT. NO.	D	IMENSI	ONS (NOTE2)
(1012 0	(n)	GAT. NO.	A ± 0.2	B ± 0.2	C± 0.2	D ± 0.2	E ± 0.2
	4	HFW4S-2STLF	7	5.14	3		
	5	HFW5S-2STLF	8	6.14	4		
	6	HFW6S-2STLF	9	7.14	5		
	7	HFW7S-2STLF	10	8.14	6		
	8	HFW8S-2STLF	11	9.14	7		
	9	HFW9S-2STLF	12	10.14	8	0.35	7.3
	10	HFW10S-2STLF	13	11.14	9	0.35	8.3
	11	HFW11S-2STLF	14	12.14	10	1.35	7.3
	12	HFW12S-2STLF	15	13.14	11	1.35	8.3
	13	HFW13S-2STLF	16	14.14	12	2.35	7.3
	14	HFW14S-2STLF	17	15.14	13	2.35	8.3
	15	HFW15S-2STLF	18	16.14	14	3.35	7.3
	16	HFW16S-2STLF	19	17.14	15	3.35	8.3
	17	HFW17S-2STLF	20	18.14	16	4.35	7.3
	18	HFW18S-2STLF	21	19.14	17	4.35	8.3
	19	HFW19S-2STLF	22	20.14	18	5.35	7.3
	20	HFW20S-2STLF	23	21.14	19	5.35	8.3
	21	HFW21S-2STLF	24	22.14	20	6.35	7.3
:	22	HFW22S-2STLF	25	23.14	21	6.35	8.3
	23	HFW23S-2STLF	26	24.14	22	7.35	7.3
	24	HFW24S-2STLF	27	25.14	23	7.35	8.3
	25	HFW25S-2STLF	28	26.14	24	8.35	7.3
	26	HFW26S-2STLF	29	27.14	25	8.35	8.3
	27	HFW27S-2STLF	30	28.14	26	9.35	7.3
	28	HFW28S-2STLF	31	29.14	27	9.35	8.3
	29	HFW29S-2STLF	32	30.14	28	10.35	7.3
	30	HFW30S-2STLF	33	31.14	29	10.35	8.3
*	31	HFW31S-2STLF	34	32.14	30	11.35	7.3
	32	HFW32S-2STLF	35	33.14	31	11.35	8.3
*	33	HFW33S-2STLF	36	34.14	32	12.35	7.3

CAT. NO. HFW (n) S-2 ST __ LF SERIES NO. OF CONTACTS STRAIGHT TYPE FOR FPC / FFC FOR AUTOMATIC MOUNTING (SMT) PACKAGE STYLE LEAD FREE

NOTES

- 1. THIS PRODUCT IS THE CONNECTOR DSIGNED TO TERMINATE FPC/FFC AND COPES WITH AUTOMATIC MOUNTING (SMT).
- 2. SEE PART DRAWINGS FOR DIMENSIONS A~E.
- 3. PLEASE CONSULT US IN CASE OF USING PARTS WITH * MARK.

								I			Т			r								
ma	t'l. co	de				surta	ce ₅₈ /	Itole	ranc 406	е	proj	ect	ion	prod	duct	tar	nıly		5801	-		ODE
						ISO 13	302 V	iso 1101		1 4	\ _	7						3001	l		JP	
ltr	ecn r	no d	r	date	9	tolera	nces un othe	ess wise	speci	fied	🕈	7 -	7	title	:	CA	. NO	TΔ	BLE	FOR		
Α	J05-033	4 H	l.T	6/3/		angles						ηm			lmm	• • • • •				ONN	ECTO	R
В	J06-043	35 H	I.T	10/26	i/'06	ungica	linear													TLI		
							l,	,			scal	е	χ		•	OMI		·	2 20	·	,	
						dr	A Take	ture	10/261	186			A	dwg	no			5	heet	t 1 o	f 1	size
						engr	11-11/2	ks2r	10/261	166		C	, I I.			J	SA	964	164			A4
						chr	R. 8%	ouji	19/26	166							···					M4
						appd	S. Auda	Man Jo	10/27	166		ارسب ک		type	P	rodu	ct C	usto	mer	Draw	ing	
she	et re	evisi	on	В																		Rev.
ind	ex sl	heet	t T	1																		В
SC-HF form:		96465,	9646	66,9646	7,935	88,93587	•		1													2

PDM: Rev:B

STATUS: Released

Printed: Jan 24, 2010

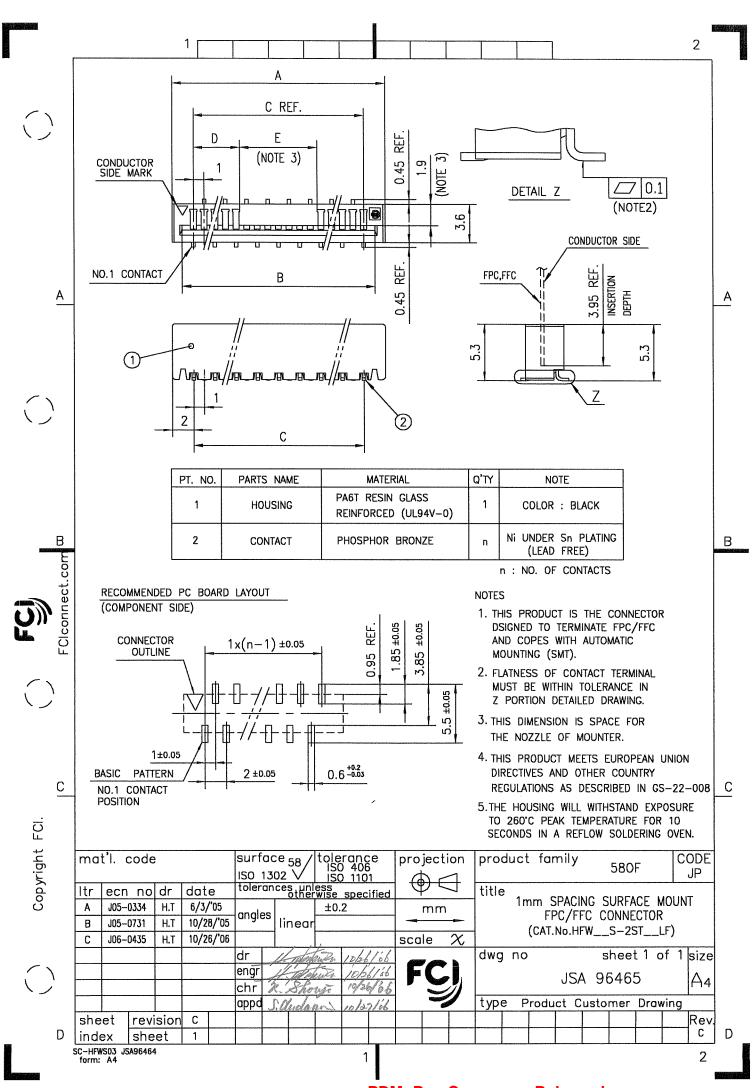
Copyright FCI.

С

Α

 \bigcirc

 \bigcirc



PDM: Rev:C STATUS: Released Printed: Feb 16, 2008

В

С

D

CAT. NO. & DIMENSIONS

/NOTE 4\	NO. OF	CAT. NO.	DIMEN:	SIONS (N	OTE3)
(NUIE.4)	CONTACTS (n)	(NOTE2)	F ± 5	G ± 0.3	H ± 0.1
	4	HFW4S-2STE1LF	28.4	24	
	5	HFW5S-2STE1LF	28.4	24	
	6	HFW6S-2STE1LF	28.4	24	
	7	HFW7S-2STE1LF	28.4	24	
	8	HFW8S-2STE1LF	28.4	24	
	9	HFW9S-2STE1LF	28.4	24	
	10	HFW10S-2STE1LF	28.4	24	
	11	HFW11S-2STE1LF	28.4	24	
	12	HFW12S-2STE1LF	28.4	24	
	13	HFW13S-2STE1LF	28.4	24	_
,,,,,,,,,,,,,,,,,,,,,,,,,,,,,,,,,,,,,,,	14	HFW14S-2STE1LF	36.4	32	28.4
	15	HFW15S-2STE1LF	36.4	32	28.4
	16	HFW16S-2STE1LF	36.4	32	28.4
	17	HFW17S-2STE1LF	36.4	32	28.4
	18	HFW18S-2STE1LF	48.4	44	40.4
	19	HFW19S-2STE1LF	48.4	44	40.4
~~~~~	20	HFW20S-2STE1LF	48.4	44	40.4
	21	HFW21S-2STE1LF	48.4	44	40.4
	22	HFW22S-2STE1LF	48.4	44	40.4
	23	HFW23S-2STE1LF	48.4	44	40.4
	24	HFW24S-2STE1LF	48.4	44	40.4
	25	HFW25S-2STE1LF	48.4	44	40.4
	26	HFW26S-2STE1LF	48.4	44	40.4
	27	HFW27S-2STE1LF	48.4	44	40.4
<del></del>	28	HFW28S-2STE1LF	48.4	44	40.4
	29	HFW29S-2STE1LF	60.4	56	52.4
	30	HFW30S-2STE1LF	60.4	56	52.4
*	31	HFW31S-2STE1LF	60.4	56	52.4
	32	HFW32S-2STE1LF	60.4	56	52.4
*	33	HFW33S-2STE1LF	60.4	56	52.4

CAT. NO. HFW (n) S = 2 ST E1 LF **SERIES** NO. OF CONTACTS STRAIGHT TYPE FOR FPC / FFC FOR AUTOMATIC MOUNTING (SMT) PACKAGE STYLE LEAD FREE

## NOTES

- THIS PRODUCT IS THE CONNECTOR DESIGNED TO TERMINATE FPC/FFC AND COPES WITH AUTOMATIC MOUNTING (SMT).
- 2. THIS CATALOG NO. INDICATES PLASTIC TAPE PACKAGED CONNECTOR.
- 3. SEE PART DRAWINGS FOR DIMENSIONS F~H.
- 4. PLEASE CONSULT US IN CASE OF USING PARTS WITH * MARK.

ma	t'l. coc	le			surfa ISO 13	ce ₅₈ /	tolerance ISO 406 ISO 1101			projection		pro	product family					580F				
ltr	ecn n	o dr	date	)		nces un othe			ied	<b>(</b>		title										
Α	J05-0334	H.T	6/3/1	05	an alor					rr	nm						DR PL					
В	J06-0435	H.T	10/26	/'06	angles	linear		•					PAC				PACIN			)NN.		
				***************************************						scale	· X			(CAT	.No.F	IFW	_S-29	STE1L	F)			
					dr	11-12/2	tisto	10/16/	66	A111271111		dwg	n	)			shee	t 1 c	of 1	size		
					engr	-4-30	teiZi.	1 4 4 4	66	F(					JS	A 9	646	6		Α4		
					chr	K. S.K	orgi	10/26/	66	•										1 14		
					appd	P. Oluda	ma	10/27/	66			typ	e	Produ	uct	Custo	omer	Drav	ving			
she	et re	visior	В																	Rev.		
ind	ex sh	eet	1															<u> </u>		В		
SC-HF form:		464 96	5467					1												2		

PDM: Rev:B

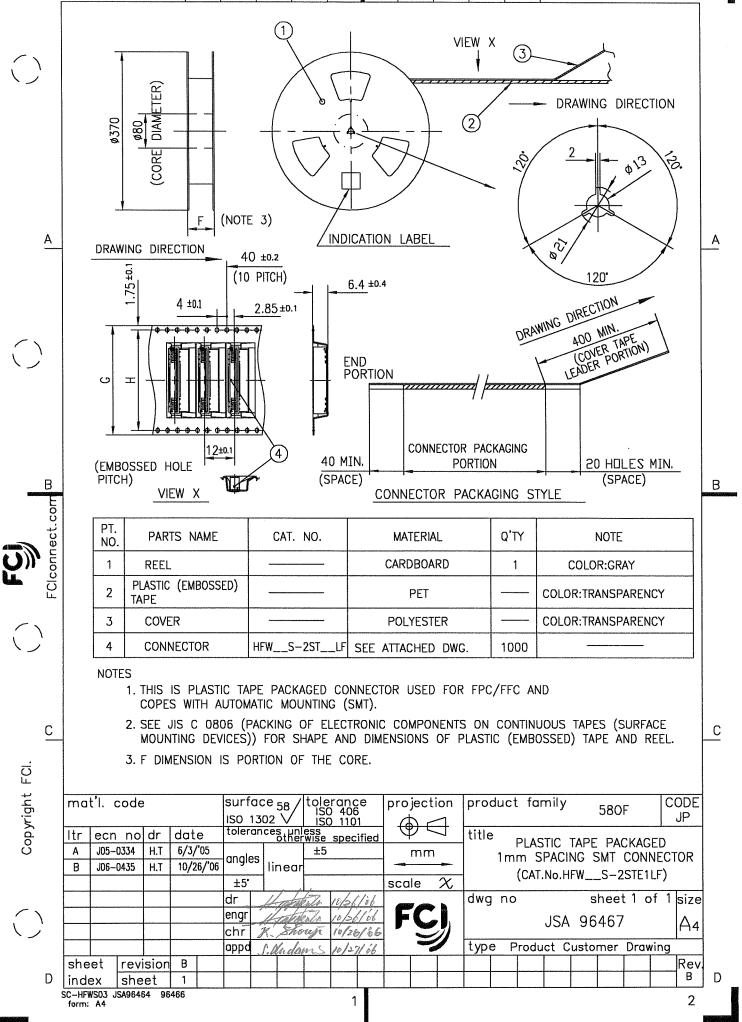
STATUS: Released

Printed: Jan 24, 2010

Copyright FCI.

С

Α



PDM: Rev:B

STATUS:Released Printed: Jan 24, 2010



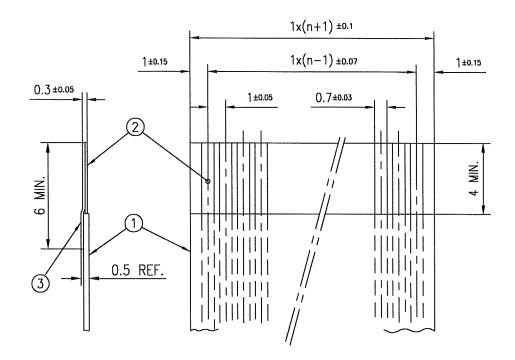
В

С

D

RECOMMENDED CABLE (FFC)

n: NO. OF CONDUCTOR



()

Α

()



PT. NO.	DESCRIPTION	MATERIAL	NOTE
1	INSULATOR	FLAME RESISTING POLYESTER OR EQUIVARENT	
2	CONDUCTOR	COPPER FOIL	PLATING: TIN OR SOLDER 1 µm MIN.
3	SUPPORTING TAPE	FLAME RESISTING POLYESTER OR EQUIVARENT	

NOTES

- 1. NO BURR AT EACH PORTION.
- 2. NO PEELING IN COMMON USE.

ma	t'l. code	9			surface ₅₈ tolerance ISO 406 ISO 1302 lsO 1101				jecti	on 1	prod	uct	far	nily		5801	-		JP		
ltr	ecn no	dr	dat	е	tolerar	nces uni other	ess wise	specified	1 9	クト	7	title									
AA	J04-0334	H.T	Oct.1		angles					mm				REC	OMM	IEND	ED (	CABLE	-		
AB	J06-0435	H.T	10/2	6/'06	ungies	linear								(CAT	.No.H	IFW	_S-2	ST	)		
							,		sca	le	$\chi_{_}$			`							
					dr	11-mbr	Enter	10/26/66				dwg	no			S	heet	t 1 o	f 1	size	
					engr	1/15/16	Electer .	10/26/6		C					JSA	4 93	3588	3		Α4	
					chr	<u> </u>	rupe	19/24/38			7)									M4	
					appd	<u>S. Uucla</u>	ms	10/27/06				type	Pr	rodu	ct C	usto	mer	Draw	ing		
she	et rev	ision	AB																	Rev.	
inde	ex she	et	1																	AB	

form: A4

PDM: Rev:AB

STATUS: Released

Printed: Jan 24, 2010

Copyright FCI.

C

()

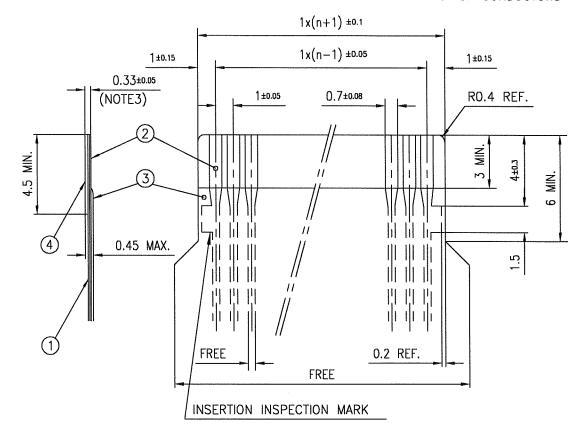


В

С



n: NO. OF CONDUCTORS



ران س	connect.co
Ù.	FCIC

В

ШО

С

Copyright FCI.

D

()

Α

 $\bigcirc$ 

PT. NO.	DISCRIPTION	MATERIAL	THICKNESS (μm)
1	BASE FILM	POLYIMIDE OR POLYESTER OR EQUIVALENT	25
2	CONDUCTOR	COPPER FOIL(PLATING : SOLDER 1 µm MIN.)	35
3	OVERLAY	POLYIMIDE OR POLYESTER OR EQUIVALENT	
4	SUPPORTING TAPE	POLYESTER OR POLYIMIDE OR EQUIVALENT	188

## NOTES

- 1. NO BURR AT EACH PORTION.
- 2. NO PEELING IN COMMON USE.
- 3. TOTAL THICKNESS LIMIT OF EACH MATERIAL (INCLUDING ADHESIVE AGENT) IS SPECIFIED.

	. , , , , ,			I		J 1 _				•	1	, ,		,				100	
ma	t'l. code	9		surfac	02 🗸	1SI 1SI	0 1101	pro		ion	proc	duct	tam	111 <i>y</i>		580	)F		DDE JP
Itr	ecn no	dr	date	toleran	ces uni other	ess wise	specifie	<u>ار</u>	ン <u> </u>	7	title								
AA	J04-0334	H.T	Oct.13,'04	angles					mm				RECC	MM	ENDE	D C	ABLE		
AB	J06-0435	H.T	10/26/'06	ungies	linear					- Bar			(CAT.	No.HI	FW	S-25	ST)		
						4		sca	le	$\chi$			,						
				dr	4-1350	esti.	19/26/68				dwg	no			sl	heet	: 1 of	f 1	size
				engr (	<u>Hambia</u>	Gerter	10/26/61		C					ΙςΔ	93!	587		ļ	Α4
				chr 8	2 Sho	uñ	10/24/00	5							J J.	007			M4
				appd	, Audan	(or)	10/27/06				type	Pr	roduc	t C	ustor	ner	Draw	ing	
she	et rev	isior	AB																Rev.
inde	ex she	et	1															İ	AB

form: A4

D

PDM: Rev:AB STATU

STATUS: Released